

Plate 1: An automatically computed navigation roadmap for a small factory environment consisting of 10 thousand triangles.




Plate 2: A portion of the navigation roadmap for a power plant environment consisting of 12 million triangles.

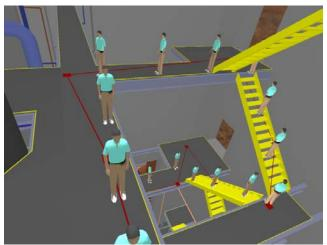


Plate 3: A composite image of an avatar following an automatically generated, collision free path through the power plant model.



Plate 4: An avatar following a path through the factory model, from a start location, denoted by the green umbrella, to an end point, denoted by the red umbrella.

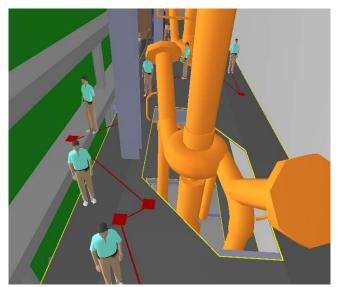


Plate 5: An avatar follows an automatically generated path around the obstacles in the power plant model.

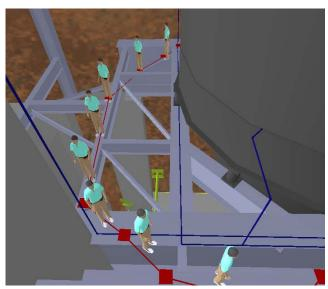


Plate 6: An avatar following a path across beams in the power plant model.